# **RSL SERIES** RESIDENTIAL LIGHTING

#### RSL6-ADJ-G2-MCT5 LED ULTRA SLIM RECESSED LIGHTS



LED DOWNLIGHTS (SMOOTH TRIM) - 6" ROUND Ideal for New As Well As Old Residential And Commercial Constructions.

### eatures

- 6" Smooth Recessed Trim
- Multi CCT (Selectable Switch on the Back Of The Driver)
- Isolated Driver For Improved Thermal Management

## **Technical Specification**

#### **Electrical:**

- Voltage: 120V AC
- Output Voltage: 36VDC
- Power Factor: >0.90
- Wattage: 15W
- Efficacy: 75 LP
- Total Harmonic Distortion: ≤15 %

#### **Mechanical:**

- 1/4"Thick •
- Up to 9 AWG18 Wires
- Die-cast Aluminum With White Powder Coat Finish
- Pot Light Housing is Not Required Even for Insulated Ceilina
- Junction Box 1" Thick Included With Fixture
- Type Crated: Approved For Direct Contact With Insulation
- Maximum Ambient Temperature: -4°F to 104°F
- Damp Location

#### **Other Models:**

• 9W | 630LM | RSL4-ADJ-G2-MCT5

- 5-Year Warranty
- Spun Aluminum With White Powder Coat Finish

#### Lighting:

- Multi CCT (Selectable Switch On The Back Of The Driver)
- Dimming: Dimmable Down to 10% Using a Standard **TRIAC LED Dimmer**
- Lens: 0.125" White Translucent Acrylic
- Can Rotate After Installation To Align
- LED: Seoul DOB (Driver On Board) Technology
- **Optics: White Translucent Acrylic**
- Total Lumens: 1125LM
- Color Temperatures: 2700K/ 3000K/ 3500K/ 4000K/ 5000K
- Color Rendering Index: CRI ≥ 80
- Beam Angle: 100°-110°
- Rated life: 50.000 hrs

#### **Applications:**

LED recessed trims have been designed to be a flexible lighting solution for new constructio applications, Ideal for closets, storage areas, attics, corridors, or general lighting solutions for residential and commercial applications

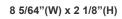






Project Name:

## Note: Type: 2 1/8'

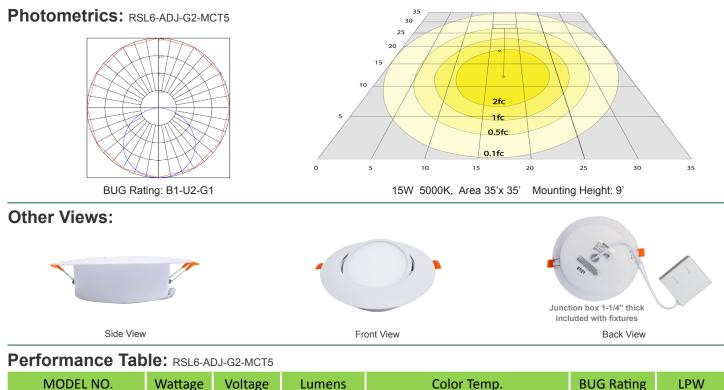


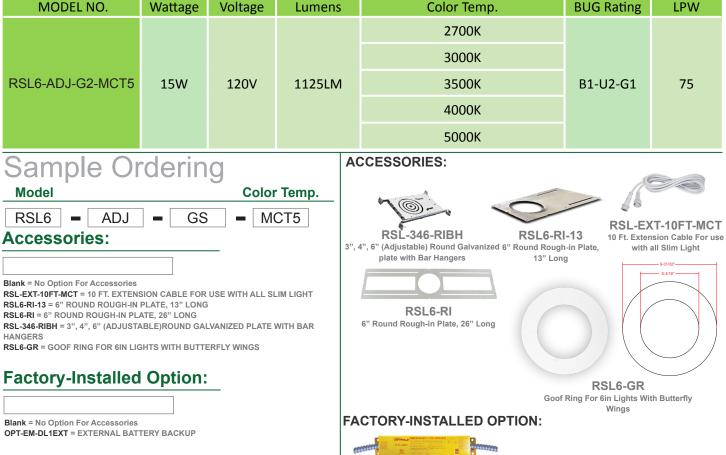












Example:

1. RSL6-ADJ-G2-MCT5

2. RSL6-ADJ-G2-MCT5 OPT-EM-DL1EXT (FOR RSL6 15W MCT5 FIXTURE 120V)

(FOR RSL6 15W MCT5 FIXTURE 120V) (EXTERNAL BATTERY BACKUP)

WESTGATE

Phone: (877) 805-2252 | Fax: (877) 805-2252 www.westgatemfg.com



OPT-EM-DL1EXT EXTERNAL BATTERY BACKUP

### Compatible Dimmer List:

MODEL NO.	BRAND
6631-1LT	LEVITON
MACL-153MLH-AL	LUTRON
TGCL-153PH-LA	LUTRON
DVW-603PGH-WH	LUTRON
CT-600PR-WH	LUTRON
LGCL-153PHL-IV	LUTRON
TGCL-153PH-LA	LUTRON
LSLV603PWV	LUTRON
6674-POW	LEVITON
DVCL-153P	LUTRON
MSCL-OP153P	LUTRON
CTCL-153P	LUTRON
MACL-153M	LUTRON
HCL453PTCCCV6	PASS & SEYMOUR
LSLV603PWV	PASS & SEYMOUR

